

Description

The Generant Series Brass CRV, Cryogenic Relief Valve is a spring reference over pressure protection device. Incorporating the exclusive "Dirt Guard" to protect from system debris, the CRV is ideally suited as a "Blocked Line Safety" in cryogenic systems. Every CRV Series valve is supplied cleaned and packaged for O2 service standard. This valve can be ordered factory preset from 10 to 750 Psig (0.7 to 51.7 Bar) and are permanently locked. Seat and poppet geometry combined with optimized spring ranges provide high flow with minimum pressure accumulation. Relief pressure can be discharged to atmosphere or to a downstream connection. CRV's can also be ordered with an Integral Bleed valve for safely venting valve inlet pressure. The bleed valve option comes with a Monel 400 fully-retained venting screw which is operated using a 5/64" allen wrench. The CRV is supplied with Flourosilicone seals for set pressures from 10 - 49 Psig (0.7 - 3.4 Bar) and PCTFE seals for set pressures 50 - 750 Psig (3.5 - 51.7 Bar).

Features

- AVAILABLE CE MARKED: "CE Marked" to the requirements of the Pressure Equipment Directive (PED).
- EXCLUSIVE "DIRT GUARD" POPPET: Incorporates a poppet screen to extend valve life and ensure reliability.
- **OPTIMIZED FOR HIGH FLOW:** High Flow Capacity and Excellent Reseat Performance.
- LOCKED SETPOINT: Supplied Factory Preset and Permanently Locked.
- **CONFIGURABLE:** Discharge to Atmosphere or a Wide Variety of Outlet piping configurations. Optional Deflector Cap available for diverting exhausted gas.
- INTEGRAL BLEED VALVE OPTION: CRB Integral Bleed Valve Option allows Safe and Easy Venting of Inlet Pressure for System Service.
- **100% FACTORY TESTED**: Tested for Leakage, Crack and Reseat performance.
- OXYGEN SERVICE COMPATIBLE: Cleaned and Packaged for Oxygen Service standard.

Technical Data

Nominal Set Pressure Range: 10 – 750 PSIG (0.7 to 51.7 Bar) Factory Set Tolerance: Set Pressure ≤ 28.90 PSI, ± 5% Set Pressure 29.00 – 48.30 PSI, ± 1.45 PSI Set Pressure ≥ 48.40 PSI, ± 3% NOTE: Tolerance specifications per *EN ISO* 4126-1.

Zero Leakage to 95% of Set Pressure Full Rated Flow @ 110% of Set Pressure

Unaffected by up to 10% Back Pressure Reseat: 90% of set pressure

85% for PCTFE seals set below 100 Psig (6.9 Bar) Temperature Rating: -320° to 350° F (-196° C to 176° C) based on seal material (see How To Order) Lubricant: Krytox[®]

Matorials of Construction

Component	Material	
Body, Poppet, Spring Retainer, Pipe-A-Way Adapters, Deflector Cap, Tamper-Proof Ring	Brass, ASTM B16	
Spring	302 (ASTM A313) or 17-4PH (ASTM A564)	
Seal	PCTFE (ASTM D1430), or Fluorosilicone	
Color Coded Identification Label	Film Coated Vinyl	
Bleed Valve Adjustment Screw	Monel ® 400 (ASTM B164)	



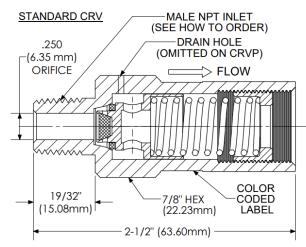


BRASS OF

SERIES

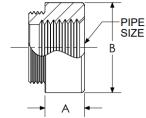
CRYOGENIC RELIEF VALVE (BRASS)

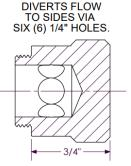
Dimensional Information



CRVP / CRBP OPTION PIPE-A-WAY ADAPTER

OFFERED IN 1/4", 3/8", 1/2" FEMALE NPT OR 1/2" BSPT





CRVD / CRBD OPTION: DEFLECTOR CAP

TAMPER PROOF RING (CRVT) INSTALLS FLUSH WITH THE END OF THE VALVE AND DISABLES VALVE OUTLET THREADS **OPTION IS NOT** ILLUSTRATED.

CRVT / CRBT: TAMPER PROOF

RING OPTION

Flow Data

Valve Orifice .250" (6.35mm) Diameter (same for 1/4", 3/8" and 1/2" NPT)	Discharge	Set Pressure Range (PSIG)	
	Coefficient (Kd)	То	From
	0.62	17.0	10.0
	0.62	29.0	17.1
	0.53	45.0	29.1
	0.53	60.0	45.1
NOTE: Discharge Coefficient (Kd) is stated at 110% accumulation with a 90% safety factor applied.	0.61	90.0	60.1
	0.76	125.0	90.1
	0.76	190.0	125.1
	0.67	275.0	190.1
	0.61	400.0	275.1
	0.48	600.0	400.1
	0.40	750.0	600.1

Relief Valve Flow Capacity can be calculated using Generant's Online Flow Calculator at www.generant.com. For Additional Info, contact Customer Service at 973-838-6500.

How To Order

SERIES

- CRV Cryogenic Relief Valve
- CRB Cryogenic Relief Valve with Integral Bleed Valve (CRB only offered in 1/4" and 1/2" NPT inlet)

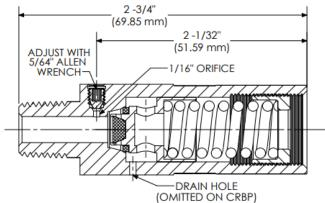
OUTLET OPTION

- OMIT FOR VENT TO ATMOSPHERE
- P2 With 1/4" Female Pipe-A-Way Adapter Installed
- P3 With 3/8" Female Pipe-A-Way Adapter Installed
- P4 With 1/2" Female Pipe-A-Way Adapter Installed T - With Tamper Proof Ring Installed
- D With Deflector Adapter Installed
- B4 With 1/2" BSPT Female Pipe-A-Way Adapter Installed



PIPE SIZE DIM. "A" DIM. "B" 1/4" NPT 11/32" (8.73mm) 7/8" (22.23mm) 3/8" NPT 11/16" (17.46mm) 1/2" NPT 3/4" (19.05mm) 1" (25.40mm) 1/2" BSPT

CRB OPTION: INTEGRAL BLEED VALVE





NOMINAL SET PRESSURE 10-750 Psig (0.7 - 51.7 Bar)

SEAL MATERIAL

FS - Fluorosilicone for 10-49 Psig (-85° to 350° F (-65° to 176°C)) K - PCTFE for Above 50 Psig (-320° to 165° F (-196° to 74° C))

INLET PIPE SIZE (NPT) 250B - 1/4" Male 375B - 3/8" Male (CRV Only) 500B - 1/2" Male

PROPER COMPONENT SELECTION - When specifying a component, the total system design must be considered to ensure safe and trouble-free performance. Intended component function, materials compatibility, pressure ratings, installation, environment and maintenance are the responsibility of the system designer



www.generant.com

1865 Route 23 South PO Box 768 Butler, New Jersey 07405 973.838.6500 Fax 973.838.4888

SA.SL.CRV002.K.5784